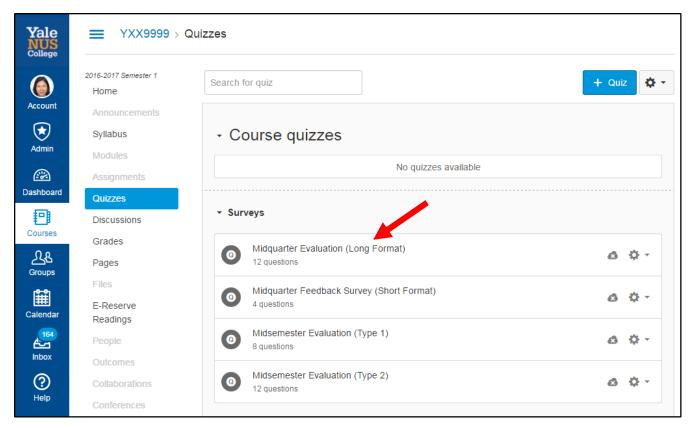
How to publish mid-semester survey & view result in your module

There are 4 surveys imported to your module. You will only need to select one. The surveys are not yet published to your students, so you are still able to view the survey questions and select one survey for your use.

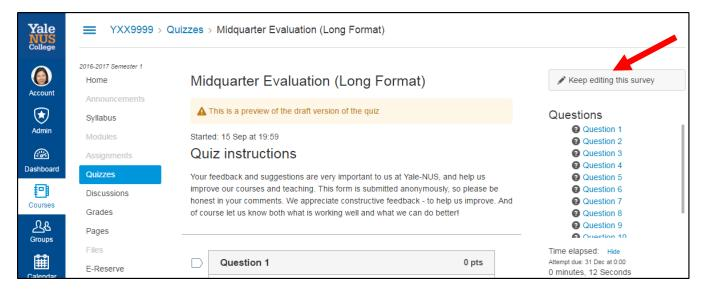
1. The surveys are at the "Quizzes". To view the survey question, click on the survey link.



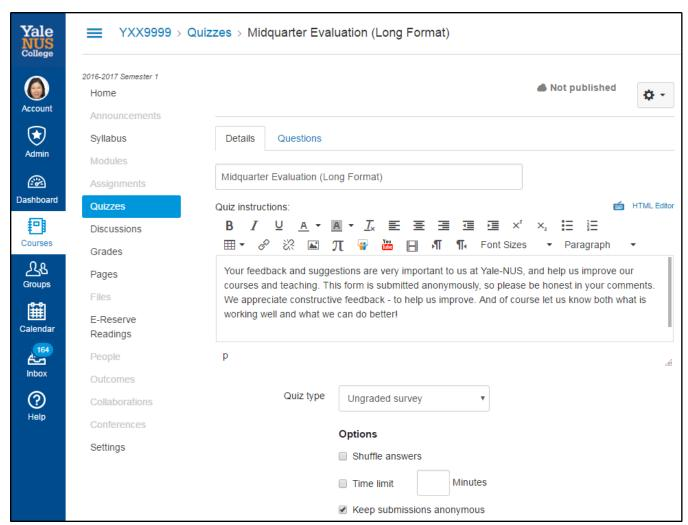
2. Click on the "Preview" to view the draft version of the survey. To view the next survey, click on the "Quizzes" again, it will direct you back to the "Quizzes" page and you can select to view the next survey.



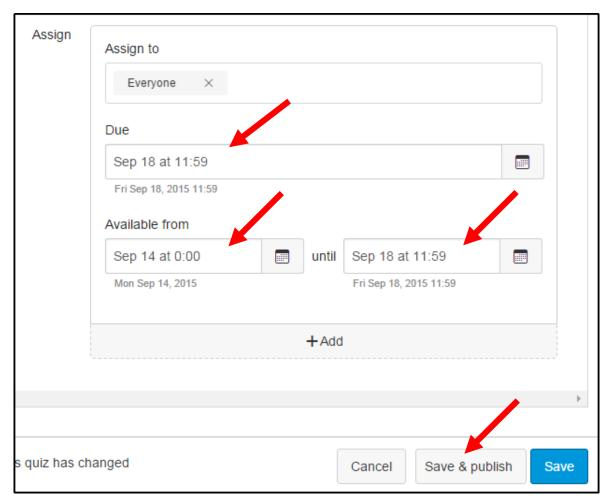
3. After viewing all the surveys, if you have decided on one of the survey, you have to edit the survey at the "Preview" page to enter the Due Date and Publish the survey to your students.



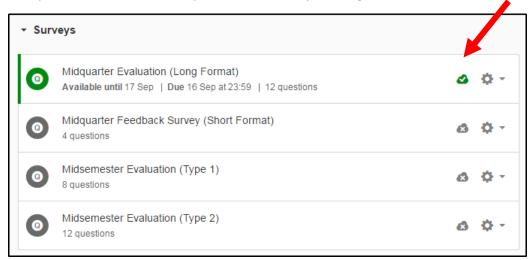
4. This is the "Edit" view of the survey, you are able to change the "Settings" and the "Questions".



- 5. At the "Edit" page, there is a section on "Assign", enter the date for Due Date and availability of the survey link to allow your students to complete the survey.
- 6. When you are done with the settings, click on "Save & publish". Your students may receive canvas notification that their faculty have launched a survey in their modules.

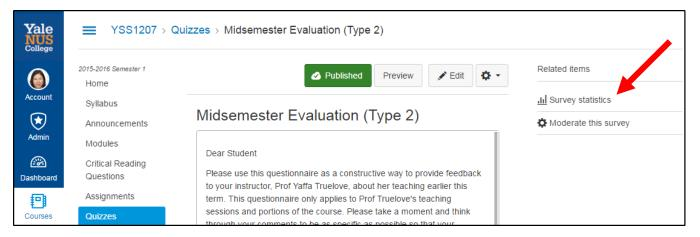


7. Once you have click on "Save & publish", the survey is change to "Green".

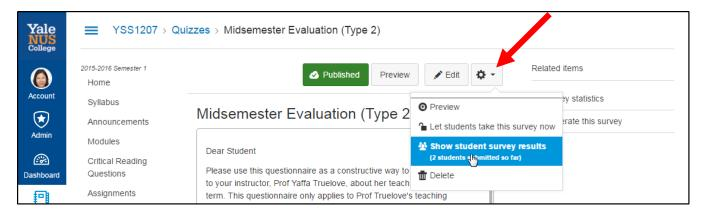


8. Next, you can inform your students by creating announcement or email them thru Canvas using the Canvas "Inbox" feature.

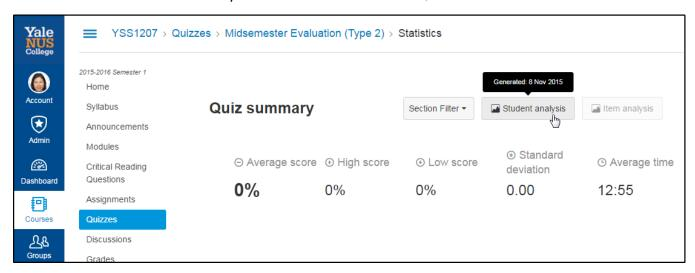
9. To read your survey result, click on the survey link at the "Quizzes", you can view the "Survey statistics" or "Show student survey results".



10. If you select "Show student survey results", you are able to view individual feedback, but you will not know their name.



11. If you select "Survey statistics", you will be directed to the "Quiz summary" page, where you can download the "Student analysis" as CSV format or view the Question breakdown.



12. You can view all feedback at the SpeedGrader, as for MCQ question, you can view the statistics.

